

#### ULTRApulse Casebook

Images in this casebook represent typical treatments preformed by ULTRApulse Alpha technology. Indications depicted include:

- Skin Resurfacing
- Periorbital Skin Resurfacing
- Perioral Skin Resurfacing
- Scar Revision and Acne Scar Revision
- Dyschromia
- Blepharoplasty
- Keratosis
- Rhinophyma





Baseline

Courtesy of Clayton Moliver, MD



After



Courtesy of Suzanne L. Kilmer, MD



Courtesy of Joseph Niamtu III, DMD





Courtesy of Ofir Artzi, MD



After

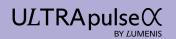




Courtesy of Clayton Moliver, MD



After







Courtesy of Ofir Artzi, MD



After





Courtesy of Mario J. Imola, MD



After





Courtesy of Robert Langdon, MD



After



Courtesy of Joseph Niamtu III, DMD





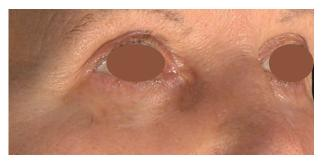
Treatment by Jill S. Waibel, MD Courtesy of Ofir Artzi, MD



After

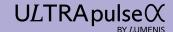
### Periorbital Skin Resurfacing



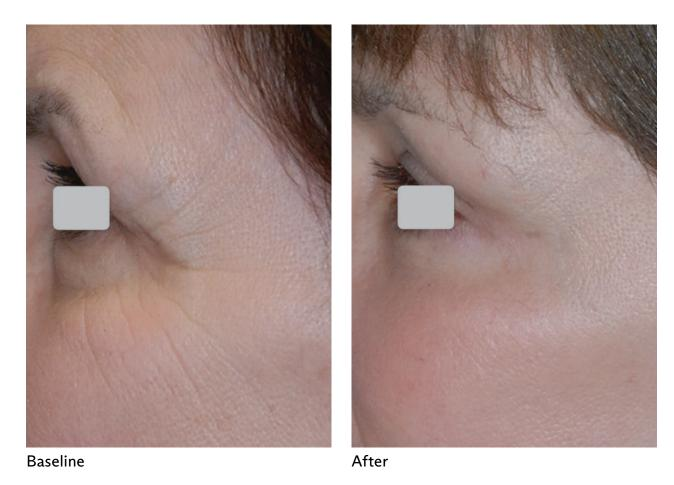


Baseline After

Courtesy of Matteo Tretti Clementoni, MD



### Periorbital Skin Resurfacing



Courtesy of J. Kevin Duplechain, MD

### Perioral Resurfacing



Baseline

Treatment by Jill S. Waibel, MD Courtesy of Ofir Artzi , MD



After

### Perioral Resurfacing



Courtesy of Girish Munavalli, MD

## Perioral Resurfacing





Courtesy of Ofir Artzi , MD



After

### Scar Revision





Courtesy of Jill S. Waibel, MD



After

### **Scar Revision**





Courtesy of Max Murison, MD



After

### Scar Revision





Courtesy of Jill S. Waibel, MD



After

### **Acne scars**



Courtesy of Peter Peng, MD

### **Acne scars**



Courtesy of Peter Peng, MD

# **Oxervita** Oxervita Dyschromia



Courtesy of Matteo Tretti Clementoni, MD

# **Oxervice** Oyschromia





After

Courtesy of David Kaufman, MD

## **Solution** Blepharoplasty






Baseline

After

Courtesy of Alina Fratila, MD

## **Solution** Blepharoplasty

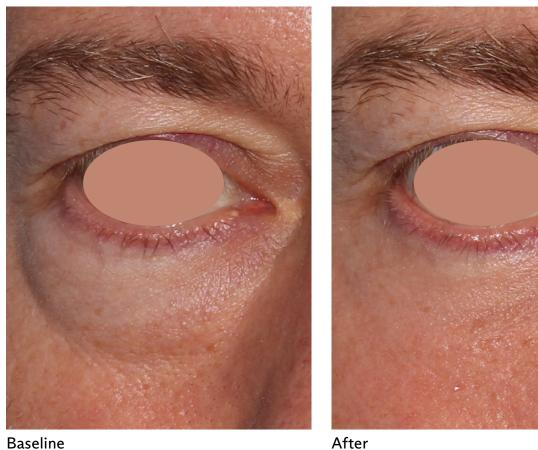








### C Lower Eyelid Blepharoplasty



**Baseline** 

Courtesy of Alina Fratila, MD



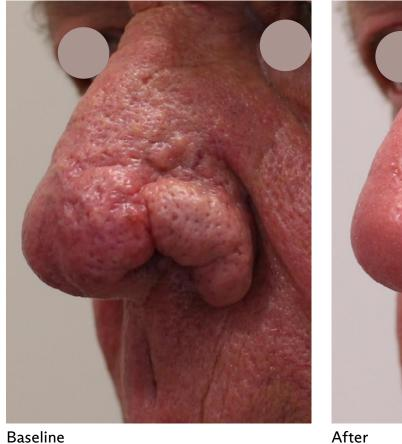
### **Keratosis**



baseline

Courtesy of Joseph Niamtu III, MD

# **Rhinophyma**

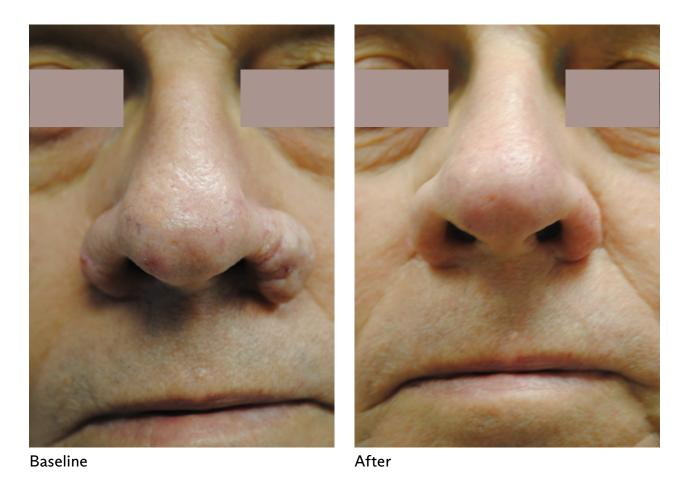






Courtesy of Girish Munavalli, MD

## **Rhinophyma**



Courtesy of Michael Ardabili, MD

#### Warnings and risks

CO<sub>2</sub> lasers are intended solely for use by professionals trained in the use of the Carbon Dioxide laser (10.6 µm) wavelength. Incorrect treatment settings or misuse of the technology can present risk of serious injury to patient and operating personnel. Risks that may be associated with any CO<sub>3</sub> laser procedure may include change of pigmentation, infection, erythema, skin induration or scarring. Read and understand the CO<sub>2</sub> systems and accessories operator manuals for a complete list of intended use, contraindications, and risks. The use of Lumenis® CO<sub>2</sub> laser is contraindicated where a patient has taken Accutane (Isotretinoin) within the past 6-12 months, has a history of keloid formation and demonstrate excessive or unusually prolonged erythema.

© 2023 All Rights Reserved. The Lumenis Be Group of Companies. Lumenis, its logo, ULTRApulse Alpha, ActiveFX, BrushFX, DeepFX, TotalFX and SCAAR FX are trademarks or registered trademarks of the Lumenis Be Group of Companies. Specifications are subject to change without notice.



Manufactured for Lumenis Be Ltd. Yokneam Industrial Park Hakidma Street 9, P.O.B. # 426 Yokneam 2069236, Israel

Tel: +972.77.959.9000 www.Lumenis.com

Lumenis (Germany) GmbH Heinrich-Hertz-Str 3 D-63303 Dreieich-Dreieichenhain **GERMANY** 

Tel: +49 (0) 6103 8335 0

**EMEA** Dreieich Dreieichenhain, Germany

T +49 6103 8335 0 F +49 6103 8335 300

Roma, Italy

T +39 06 90 75 230 F +39 06 90 75 269

Hertfordshire, UK T +44 20 8736 4110 F +44 20 8736 4119 **JAPAN** Tokyo, Japan

T +81 3 6743 8300 F +81 3 6743 8301

**AMERICAS** San Jose, CA, USA T +1 408 764 3000 +1 877 586 3647 F +1 408 764 3999

**ASIA PACIFIC** Beijing, China

T + 86 10 5737 6677 F +86 10 5737 6767

Gurgaon, India T + 91 124 422 07 95

Kowloon, Hong Kong T + 852 217 428 00

F + 852 272 251 51

**C E** 0483

Rx ONLY